

Par Troy East Little League



2024 ASAP PLAN &

Safety Manual

For Managers and Coaches

League ID: 2300126

Safety Officer: Brian Cooper

Email: Safety@partroyeast.com Phone: (201) 650-5436







Table of Contents

Welcome 4
PTELL Mission Statement 4
What is ASAP? 4
Safety Plan Distribution
Safety Officer 4
Emergency Plan 6
In Case of Emergency
Important Numbers and Contact Information6
Emergency Contact Procedures for Par Troy East Little League
Par Troy East Complex Map 10
General Safety Guidelines and Procedures 11
First-Aid Kits 11
Around the Complex 11
Before a Practice or Game12
During Games or Practices 13
After a Game or Practice 14
Inclement Weather and Game Cancellations 15
Heat And Humidity: 15
The Sun:
Thunder and Lightning:
Rain During Gameplay:16
Handling and Reporting Player Injuries and Accidents
Manager and Coach First-Aid and Fundamentals Training 18
First-Aid and Safety Training18
Rutgers Safety Clinic 18



Little League NJ State Safety Clinic	18
CDC Youth Sports Concussion Training	18
First-Aid Training	19
Fundamentals Training	19
Medical Release Forms	20
Allergy Information and Procedures	20
Volunteering at Par Troy East Little League	21
Concession Stand Safety	22
Enforcement of Little League Rules	24
APPENDIX	25
Medical Release Form	25
Allergy Form and Epinephrine Information	26
CPR/AED Information	28
AIG Claim Form and Instructions	29
Allergy Form and Epinephrine Information CPR/AED Information	26 28



Welcome

As we embark on the 62nd Season of Par Troy East Little League (PTELL) baseball and softball, please take a moment to review the safety information included in this plan. The Safety of our Players, Volunteers and Spectators is a top priority at PTE Little League. Safety is both an individual and team effort and in the end rests on every volunteer in the organization. This manual will serve to familiarize everyone with PTELL's safety fundamentals as well as a reference to guide you through the season. Now, Play Ball! And Play it Safe!

PTELL Mission Statement

Par Troy East Little League is a non-profit organization established in 1962, run by volunteers, whose mission is to provide an opportunity for the children of the community to learn the games of baseball and softball in a safe, fun, and friendly environment.

What is ASAP?

This safety manual and plan aligns with Little League International's **ASAP** Safety Program (**A** Safety Awareness **P**rogram). Introduced in 1995, the ASAP program has served as a benchmark in youth sports player safety. Since its inception, the ASAP program has increased safety awareness, reduced injuries by 80%, and lowered insurance costs. PTE's safety plan is submitted for approval to officials with the Little League International Organization.



Safety Plan Distribution

A soft copy of this safety manual will be provided electronically to all board members, team managers, coaches, and player's parents/guardians. An electronic copy will also be available on the PTE league website. Additionally, a hard copy will be available at the concession stand.

Safety Officer

The main responsibility of the PTLLE Safety Officer is to develop and implement the league's safety program. They serve as a link between the board of



directors and the league's managers, coaches, umpires, players, spectators and any other third parties on the complex regarding safety matters, rules, and regulations. The PTELL Safety Officer for the 2024 Season is:

Brian Cooper Email: <u>Safety@partroyeast.com</u> Cell: (201) 650-5436

The Safety Officer reports to the President of the League and has the following responsibilities:

1. Ensure that all Little League rules related to safety are being followed.

2. Investigate and handle any insurance related claims.

3. Explaining insurance benefits to claimants and assisting them with filing the correct paperwork.

4. Assisting parents and individuals with insurance claims and will act as the liaison between the insurance company and the parents and individuals.

5. Coordinate managers, coaches, umpires, players, and spectators to provide the safest environment possible for all.

6. Ensure that first aid kits are available and emergency arrangements have been made for medical response, as needed.

7. Insuring that each team understands first aid, where the main first aid kit is stored for emergencies.

8. Conduct spot checks of practices and games to be sure reasonable precautions are taken to protect all players and volunteers.

9. Identify and control, wherever possible, any unsafe conditions that exist at the playing fields. Check existing fire extinguishers.

10. Maintain and keep a first aid log. This log will list where accidents and injuries occur, to whom, in which divisions, under what supervision and at what time.

11. Check fields with the grounds committee noting areas needing attention.

12. Schedule a first aid clinic and CPR training class for all managers, coaches, umpires, and volunteers.



13. Creating and maintaining all signs with field maintenance committee on the PTELL complex including No parking signs, no smoking signs, no pets allowed, cautionary signs, etc.

14. Act immediately in resolving unsafe or hazardous conditions once a situation has been brought to his/her attention.

Emergency Plan

In Case of Emergency

- 1. Give first aid and have someone call 911 immediately if an ambulance is necessary (i.e., severe injury, neck or head injury, no breathing err on the side of caution).
- 2. Notify parents immediately if they are not at the scene.
- 3. Notify the league safety officer by phone within 24 hours.
 - a. Safety Officer: Brian Cooper, cell: (201) 650-5436 or email: safety@partroyeast.com
- 4. Fill out a PTE Little League incident form and deliver within 24 hours to the PTELL Safety Officer. Copies of this form are available online, or at the concession stand. This form will also be included in this manual.
- 5. Talk to your team about the situation if it involves them. Often players are upset and worried when another player is injured. They need to feel safe and understand why the injury occurred.
- 6. Talk to anyone in PTE Little League you feel will be helpful (i.e., League Safety Officer, V.P., etc.).

Important Numbers and Contact Information

The following is a list of local Emergency First Responders, Municipal utilities and services and electric service.



Remember: In case of any serious emergency DIAL 911

Emergency and Local Contact Information

EMERGENCY! Police/Fire/EMS	911
PTH Police (Non-Emergency)	(973) 263-4300
PTH Fire Department Dist. 6 (Non-Emergency)	(973) 335-0144
PTH Sanitation Department	(973) 261-7273
PTH Water Department	(973) 263-7099
PTH Recreation Department	(973) 263-7257
Electric Utility – JCP&L	(800) 662-3115
Par Troy East LL Safety Officer* – Brian Cooper	(201) 650-5436

*Contact Safety Office to track/report injuries

PTE Little League Executive Board

Position	Name	Email	Phone
League President	Evan MacPhee	president@partroyeast.com	(845) 705-0927
Player Agent	Paul Furfaro	playeragent@partroyeast.com	(973) 216-3445
Information Officer	Charlene Martin	informationofficer@partroyeast.com	(973) 234-7504
VP – Baseball	Kevin Regan	bbvp@partroyeast.com	(551) 655-6461
VP – Softball	Pete Bonfanti	<u>sbvp@partroyeast.com</u>	(973) 738-0495
VP – Development	John Corforte	devvp@partroyeast.com	(973) 277-0961
League Secretary	Evelyn Ospina	secretary@partroyeast.com	(347) 933-1505
Treasurer	Mike DiBenard	treasurer@partroyeast.com	(973) 722-1159
Safety Officer	Brian Cooper	<u>safety@partroyeast.com</u>	(201) 650-5436
Coaching Coordinator	Jeff Levine	<u>coaches@partroyeast.com</u>	(973) 476-6935

Emergency Contact Procedures for Par Troy East Little League



The most important help you can provide to a victim who is seriously injured is to call for professional medical help. Make the call quickly, preferably from a cell phone near the injured person. If this is not possible, send someone else to make the call from a nearby telephone. Be sure that you or another caller follows these steps.

1) First dial 9-1-1.

2) Give the dispatcher the necessary information. Answer any questions that he or she might ask.

Most dispatchers will ask:

• The exact location or address of the emergency? Include the name of the city or town, nearby intersections, landmarks, etc. as well as the field name and location of the facility, if applicable.

Our address is:

70 Eileen Ct., Parsippany, NJ 07054 (Behind Northvail Elementary School)

Cross-street is Vail Road

- The telephone number from which the call is being made?
- The caller's name.

• What happened — i.e., a baseball-related accident, bicycle accident, fire, fall, etc.?

- How many people are involved?
- The condition of the injured person i.e., unconscious, chest pains, or severe bleeding?
- What help is being given (first aid, CPR, etc.)?

3) Do not hang up until the dispatcher hangs up.

The dispatcher may be able to tell you how to best care for the victim.



4) Continue to care for the victim until professional help arrives.

5) Appoint someone to go to the street and look for the ambulance or

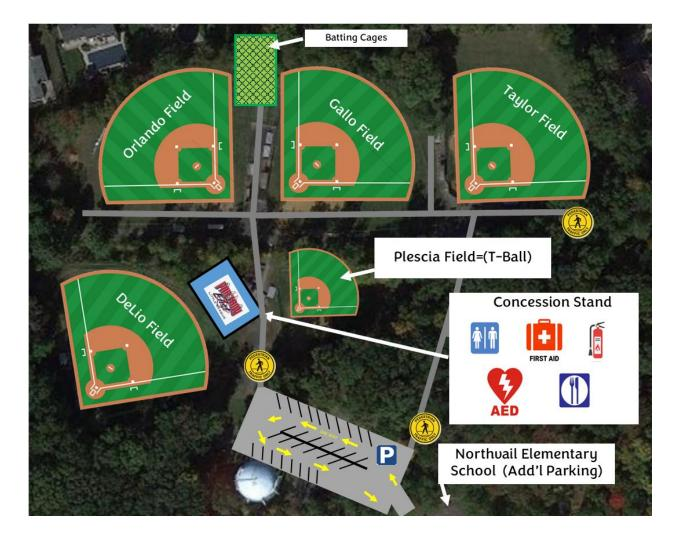
fire engine and flag them down if necessary. This saves valuable time. Remember, every minute counts.



Par Troy East Complex Map

Being aware of your surrounding is a positive step towards a safe Little League environment. The PTE Complex consists of 5 fields. DeLio and Taylor are baseball fields, Gallo and Orlando are mixed use baseball and softball, and Plescia is a dedicated t-ball field. Our award-winning concession stand is the hub of the complex. Along with delicious breakfast, lunch, dinner, refreshment, and snack options you will also find restrooms. A first-aid kit and AED machine are also located in the concession stand. Ice is always also available. Above the concession stand is the board room.

Please make yourself aware of the locations of the PTE Concession Stand, as well as entrances to the fields. The concession stand is the heart of the PTE complex. Restroom, First-Aid, AED machine, and other useful items are found at the concession stand.





General Safety Guidelines and Procedures

First-Aid Kits

A First-Aid Kit will be supplied to each manager with their equipment bag for the season. This kit should include:

Adhesive Bandages	Gauze
Athletic Tape	Gloves
Antiseptic Dispenser	Scissors
Tweezers	First-Aid Manual
Instant Chemical Cold Packs	CPR Face Mask

The concession stand will also have a First Aid Kit. Ice for injuries and drinking water are also available at the concession stand. The concession stand is also the location for the AED Machine. Please see the APPENDIX concerning the proper administration of CPR/AED Treatment.

The First-Aid kits will be inspected by the Safety Officer prior to issue. Managers should also inspect the first-aid kit upon receipt. It is the manager's responsibility to notify the Safety Officer if there is an item missing or the kit needs replenishment.

Around the Complex

- 1. Speed Limit is 5 MPH in roadways and parking lots during any PTE function.
- 2. Please be aware of small children around parked cars.
- 3. NO ALCOHOL is allowed in any parking lot, field, or common area in the entire PTE complex.
- 4. Smoking, Vaping, or use of any Tobacco products (including mouth tobacco) is prohibited on any field or common area within the PTE complex.
- 5. Do not touch any lawn maintenance equipment unless cleared by a league official.



- 6. For the safety and security of everyone in the complex, NO DOGS are allowed in the complex at any time.
- 7. Bicycles, skateboards, rollerblades, and any other wheeled device is prohibited in the PTE complex, unless required for a medical reason.
- 8. Refrain from the use of any profanity in all areas of the PTE complex
- 9. NO swinging bats or thrown balls at any time within the walkways and common areas of the complex.
- 10.No climbing fences.
- 11.No throwing rocks.
- 12. Please observe ALL posted signs
- a. If a field is posted as CLOSED, that field is not allowed to be used for any reason unless cleared by a league official.
- 13. Players and spectators should always be alert for foul balls and errant throws.
- 14. When leaving a common area, please discard all trash in appropriate containers.

Before a Practice or Game

- 1. Inspect Fields to ensure a safe playing area. Please check for:
 - a. Holes, damage, rough or uneven spots, slippery areas, and long grass
 - b. Glass, rocks, foreign objects
 - c. Damage to screens or fences, including holes, sharp edges, or loose edges
 - d. Unsafe conditions around backstop, pitcher's mound, or warning track
 - e. Please Report any unsafe field conditions to the Safety Officer or VP of Baseball/Softball
- 2. Inspect Equipment and Uniforms
 - a. Be sure all equipment is LL approved.



- b. Inspect all bats, helmets, and other equipment on a regular basis.
- c. Keep loose equipment stored properly.
- d. Have all players remove all personal jewelry.
- e. No Metal Cleats are allowed at any level.
- f. Parents should be encouraged to provide safety glasses for players who wear glasses.
- g. Catchers must wear a catcher's helmet, mask, throat protector, shin guards, long model chest protector and protective supporter (boys) always. This applies between innings, in bullpen practice, during games, practices & pitcher warm- ups.
- h. Repair or replace defective equipment.
- i. If any PTE provided equipment is deemed unsafe, please report to the VP of Baseball or Softball, or Safety Officer and they will arrange to have it repaired or replaced.

During Games or Practices

- 1. Ensure Safe Procedures. Managers and Coaches Must:
 - a. Have all players' medical release forms with you at every practice and game.
 - b. Have a first aid kit with you for all practices and games.
 - c. Have access to a telephone in case of emergencies.
 - d. Know where the closest emergency shelter is in case of severe weather.
 - e. Ensure warm-up procedures have been completed by all players.
 - f. Stress the importance of paying attention, no "horse playing allowed".
 - g. Instruct the players on proper fundamentals of the game to ensure safe participation.
 - h. Each practice should have at least 2 coaches in case of an emergency

2. Gameplay Safety Guidelines

a. Only Managers, coaches, and umpires are permitted on the playing field during play and practice sessions.



- i. All PTE Managers and Coaches should wear their PTE Badge.
- All pre-game warm-ups should be performed within the confines of the playing field and not within areas that are frequented by, and thus endanger spectators (i.e., playing catch, pepper, swinging bats, etc.)
- c. Batters and baserunners must wear protective NOCSAE helmets during practice, as well as during games
- d. PTE safety regulations prohibit on-deck batters. This means no player should handle a bat, even while in an enclosure, until his/her time at bat.
- e. Headfirst sliding is prohibited at T-ball, rookies, farm, minors and majors levels unless returning to the base. Headfirst sliding is allowed at Juniors level and above.
- f. Responsibility for keeping bats and loose equipment off the field of play should be that of a regular player assigned to this purpose.
- g. Pitching Machines, if used, should be in good working order, and only operated by adult managers and coaches.
- h. "Horse Play" is not permitted at any time on the playing field.
- i. Any player who falls ill, is ejected, or injured during gameplay must remain under adult supervision.

After a Game or Practice

- 1. For the safety and convenience of the next teams to take the field, please discard of all trash from the dugouts.
- 2. Managers and Coaches are responsible for raking fields after games or practice. Rakes are available in the garage next to Taylor, or in equipment sheds by Gallo and DeLio fields. This maintains a safe field, and better conditions for the next teams.
- 3. Managers/Coaches must ensure to report any injuries that required first-aid to the Safety Officer or other league official.
- 4. Managers/Coaches must ensure that all players have left the field with their parent/guardian. No child player should be left at any field or complex without adult supervision



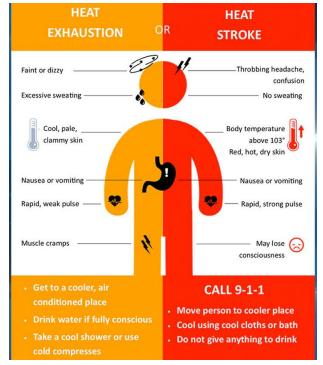
Inclement Weather and Game Cancellations

PTE Board members will track developing weather conditions and inspect fields every day a play or practice is scheduled. It is the sole discretion of members of the PTE Board of Directors to decide if and when fields are safe for play. All communication for cancellations will come of the PTE League President regarding game cancellations or delays. PTE Board members will make every attempt to notify managers/coaches and players regarding cancellations or delays with as much notice as possible.

Should weather conditions change during gameplay, Managers/Coaches can follow these guidelines:

Heat And Humidity:

During periods of high heat and humidity, caution must be exercised. If a player is thirsty, it is a sign they are becoming dehydrated. Encourage players to drink at least eight (8) ounces of water or Sports drink (i.e. Gatorade) at least every 15 minutes, and, if possible, find ways to give players a break in the shade. Heat-related injuries are some of the easiest weather issues to prevent. Ice and drinking water are always available at the concession stand if necessary. Learning the signs of heat exhaustion and heat stroke can help prevent more serious situations. Refer to the graphic about the signs and treatments of heat exhaustion and heat stroke.



The Sun:

Sunlight can have damaging effects on the skin. Not only is a sunburn painful, but each instance of such an injury can increase someone's chances of



developing skin cancer. The Sun Protection Factor (SPF) of a sunscreen indicates how many times longer it takes for the user to develop skin damage from the sun. Be sure parents are properly protecting their kids by ensuring they apply sunscreen while dressing for a game or practice, <u>even under their uniforms</u>. Sunscreen should be reapplied frequently, at least on the arms and face, as sweating can wash it away.

Thunder and Lightning:

The adage "If you hear it, clear it; if you see it, flee it" is an important one. Baseball and softball fields are big, open spaces, which are susceptible to potential lightning strikes. A strike can hit from up to 10 miles away, which means it could happen before you even see dark clouds in the sky. The only way to be as prepared as possible for a thunderstorm is to monitor the weather. If a storm should strike, have everyone head to an enclosed space. Cars are also safe. DUGOUTS are NOT safe places. Be sure to wait at least 30 minutes after the last strike of thunder to begin resuming activities, being sure to monitor the weather anyway you can.

Rain During Gameplay:

PTE players may continue a game during rain or wet conditions if the umpire, coaches, or other PTE League official has determined that the field is safe for play. Adults should inspect the paths between bases, the infield, and the outfield for any unsafe locations. Deep puddles, slippery patches in the dirt or grass, and any other potentially unsafe surfaces should not be present on the field during play. If adults notice any unsafe area because of rain, even if the players do not frequently move across that specific area, the game should be paused until conditions improve or canceled if conditions are unlikely to improve.

Handling and Reporting Player Injuries and Accidents

If a PTE Player is injured during a game, practice, or other league-approved activity that may or may not require medical attention, league officials (manager/coach, Safety Officer, Player Agent, etc.) should follow these steps:

• Administer any initial first aid treatment (if necessary)



- Be sure to have the player's medical release onsite or easily accessible so anyone who may treat the player is aware of any allergies or special conditions
- Contact the player's parent or legal guardian if they are not onsite at the time of the incident
- Document the incident with as much detail as possible utilizing the ASAP Incident/Injury Tracking Report. This document can be found on PTE website. (Example Included in Appendix)
- If medical attention is needed, be sure to have Accident Notification Claim Forms on hand to provide to the family (only for those leagues enrolled in the AIG Accident coverage for Little League) and explain the local league's Accident Insurance, whether they have it through the AIG group program for Little League or through another source. Claim forms can be obtained from Safety Officer or another PTE League Official. (Example included in Appendix)
- If a player misses seven (7) or more continuous days of participation, a physician or other accredited medical provider must give written permission for a full return to baseball/softball activity.
- In cases involving a possible concussion, the league must adhere to their respective state law with respect to removal of the player and return to play protocols after being released by a physician. It is recommended a player suspected of sustaining a concussion be removed for at least the remainder of that day and then comply with their respective state law for return to play guidelines.

All injuries are to be taken seriously, and volunteers serving as managers and coaches are responsible for making the health and safety of the players the top priority. During all Little League functions, where a team of players is participating as a group, it is the responsibility of the manager and coaches to be advocates for safe behavior for each of the players on their team.

During Little League games, if a player sustains an injury and is removed from the game, a team manager is not permitted to return said player to the game without first having a medical professional at the game site clear the player. If the



player does return to the game after being removed due to injury, he/she is required to complete <u>mandatory play</u>, if applicable.

Manager and Coach First-Aid and Fundamentals Training

All PTE Managers and Coaches will receive first aid training as well as fundamentals training at the start of each season.

First-Aid and Safety Training

Rutgers Safety Clinic

All managers and coaches of PTE baseball, softball and t-ball teams are required to attend the Rutgers University Youth Sports Council SAFETY Clinic. The Rutgers SAFETY Clinic (Sports Awareness for Educating Today's Youth [™]) is a three-hour program that meets the "Minimum Standards for Volunteer Coaches Safety Orientation and Training Skills Programs" (N.J.A.C. 5:52) and provides partial civil immunity protection to volunteer coaches under the "Little League Law" (2A:62A-6 et. seq.)

The Rutgers SAFETY clinic is designed to help PTE Managers and Coaches minimize the risk of injury to PTE players, provide information about fundamental coaching concepts to increase volunteer coaches' effectiveness and protect volunteer coaches from civil lawsuits.

Topics include the legal aspects of coaching, psychological aspects of coaching, general coaching concepts, training and conditioning, and Medical/First-Aid aspects of Coaching.

Little League NJ State Safety Clinic

PTE Managers/Coaches will attend a Safety Clinic provided by the NJ State Little League at the date and time provided. A list of attendees is being forwarded to the PTE League President of all that attended.

CDC Youth Sports Concussion Training



All managers/coaches are also required provide proof of completing the CDC Youth Sports – Online Concussion Training. This program is designed to give PTE coaches the tools and information necessary to talk about, prevent and respond to concussions.

First-Aid Training

Additional First-Aid training will also be conducted at a mandatory coaches meeting being held on April 6, 2024. This safety plan will be reviewed as well as basic first-aid procedures relating to common little league injuries. Topics will include:

- PRICES Procedures (Protection, Rest, Ice, Compression, Elevation, and Support
- Concussions
- Muscle Pulls, Strains and Sprains
- Fractures and small joint injuries
- Facial and tooth injuries
- Eye injuries
- Insect Bites and Stings
- Heat Illness
- Allergic Reactions and Epi Pen use

Other Topics will include emergency procedures, accident reporting, weather related safety measures, and other general safety guidelines.

Fundamentals Training

All PTE Managers/Coaches will receive Coaching Fundamentals training during a mandatory meeting on April 9, 2024. PTE will host a professional coach from a local facility to discuss proper coaching techniques. This will provide PTE managers/coaches with proper tools and drills to help them teach the games of baseball and softball effectively.



Medical Release Forms

All player's parent/guardian is required to provide their team's manager with the PTE Little League Medical Release form. This form should be in possession of a manager/coach at all team games and practices.

Parents/Guardians must be sure to accurately fill out the medical release and are encouraged to communicate any medication, health and allergy concerns with their child's manager and coach. This form will be e-mailed to all player parents/guardians, and also found on the PTE website. Find this form in the appendix of this document.

Allergy Information and Procedures

Parents/Guardians with a child with any allergy conditions must make a special effort to communicate this with their Manager/Coach. PTE has provided an additional form concerning allergies and is option but highly encouraged to provide to team manager/coaches. Please see the appendix for this form and further information regarding the use of an Epinephrine Injection (Epi Pen).



Volunteering at Par Troy East Little League

Anyone who has regular contact with players at the PTE facility must submit the Official Little League Volunteer Application Form. They must also provide a government issue photo ID for verification. Anyone refusing to fill out a volunteer application is ineligible to volunteer for the PTELL. A link to this application is provided on the PTE website under the Volunteer Tab.

After receiving the application, all volunteers must agree to a full background check. PTE will utilize JDP to perform all background checks. Any applicant who does not agree to the JDP background check will be ineligible to volunteer at PTE.

	eer Application – 2024
This volunteer application should only be used if a league is manually entering information into JDP or an outside background check provider that meets the standards of Little League Regulations 1(c)9. THIS FORK SHOULD NOT BE COMPLETED IF A LEAGUE IS UTILIZING THE JDP QUICKAPP. Visit LittleLeague.org/LocalBGcheck for more information. A COPY OF VALID GOVERNMENT ISSUED PHOTO IDENTIFICATION MUST BE ATTACHED TO COMPLETE THIS APPLICATION.	7. Have you ever been refused participation in any other youth programs and/or listed on any youth organization ineligible las?
All RED fields are required. Name Date First Middle Name or Initial Last Address City State Zip	Hindlich in a howing would you me to puncipate place to a how y League Official Umpire Concession Stand Concession Stand Concession Stand Concession Stand Please list three references, at least one of which has knowledge of your participation as a volunteer in a youth program:
Cell Phone Business Phone Home Phone: E-mail Address; Date of Birth Occupation Dote of Birth Occupation Special professional training, skills, hobbies: Special professional training, skills, hobbies; Community affiliations (Clubs, Service Organizations, etc.); Community affiliations (Clubs, Service Organizations, etc.);	Name/Phone IFYOU UVE IN A STATE THAT REQUIRES A SEPARATE BACKGROUND CHECK BY LAW, PLEASE ATTACH A COPY OF THAT STATE'S BACKGROUND CHECK. FOR MORE INFORMATION ON STATE LAWS, VISIT OUR WEBSITE: Liniteliangue ang/BgStatelians AS A CONDITION OF YOUNTEENING, 1 give permission for the life league cognication to conduct background check(s) on me nov and as long as I continue to be active with the organization, which may include a review of sax offender registries (some of which contain name only searches which may result in a report brieg generated that may an end, bild abuse and criminal hitary records. I understand that, if appointed, my position is conditional upon the league receiving no inappopriate dimension of bilders, employees and valuateers hered, or any other person or regonization that may provide such information. I also understand that, prior to the expiration of my term, I can subject to suppension by the President and removal by the Board of Directors for violation of Little league policies or principals.
Previous valunteer experience (including baseball/softball and year):	Applicant Signature Date If Minor/Parent Signature Date Applicant Name (please print or type)
2. Special Certification (CPR, Medical, etc.)? If yes, list: Yes No 3. Do you have a valid driver's license? Yes No Driver's license#: State	NOTE: The local little League and Little League Baseboll, Incorporated will not discriminate against any person on the basis of race, creed, color, national origin, marital status, gender, sexual orientation or disability. LOCAL LEAGUE USE ONLY:
4. Hove you ever been charged with, convicted of, plead no contest, or guilty to any crime(s) involving or against a minor, or of a sexual nature? If yes, describe each in full: Yes No (If volunteer answered yes to Question 4, the local league must contact Little League International.) 5. Have you ever been convicted of or plead no contest or guilty to any crime(s)? Yes No	Background check completed by league officer on on System[s] used for background check [minimum of one must be checked]: Review the Little League Regulation 1(c)(9) for all background check requirements DP (Includes review of the US. Center of SafeSport's Centralized Discplinary Database and Little League International Ineligible/Suspended Litt)* National Criminal Database check U.S. Center of SafeSport's Centralized Discolinary
If yes, describe each in full: (Answering yes to Question 5, does not automatically disqualify you as a volunteer.) 6. Do you have any criminal charges pending against you regarding any crime(s)? If yes, describe each in full: (Answering yes to Question 6, does not automatically disqualify you as a volunteer.)	 National Criminal Database check U.S. Center of SafeSport's Centralized Discplinary Database and Little League International Ineligible/Suspended Litt *Rease be advised that iyou us JDP and there is a name match in the lew tables where only name match searches on be performed you shadd notify volument that they will be addited to make the fair Credit Reporting Art containing information regarding all the criminal records associated with the name, which may not necessarily be the league volumeter. Only attach to this application copies of background check reports that reveal convictions of this application. Proof of completion of Abuse Awareness Training for Adults provided to league



Concession Stand Safety

PTE operates a concession stand that provides made-to-order food as well as sealed beverages, pre-packaged ice cream and packaged candy.

During all operations of the concession stand, at least one worker is certified in food safety through the National Restaurant Association Serv-Safe Food safety certification. The concession stand is inspected annually by the local health department. In addition to these precautions, the concession stand follows these guidelines

1. **Menu**: While the menu does consist of some ingredients that are considered a Time/Temperature Control for Safety (TCS) food, the majority of the menu items are Ready to Eat (RTE) and pre-packaged foods. All beverages are sealed. All food is purchased from an approved provider, transported, and stored properly.

2. **Food Thermometer**: A properly calibrated food thermometer is provided to ensure all menu items are cooked to appropriate temperatures.

3. **Cooling and Cold Storage**: All food is stored in proper NSF refrigeration. Refrigeration is checked regularly to confirm they are working properly and maintaining temperature. There are no products that require quick thawing.

4. **Hand Washing**: Handwashing sink, soap, disposable towels, and trash cans are provided in the concession stand. Handwashing stations have required signage with postings about proper handwashing

5. **Ice**: No beverages are stored in ice. Proper scoops are available for dispensing ice.

6. **Health and Hygiene:** Any volunteers who display any symptoms of disease (cramps, nausea, vomiting, diarrhea, jaundice, sore throat with fever) will be excluded from working in the concession stand. Smoking is prohibited within the entire complex including the concession stand.

7. **Washing Dishware:** All food is served on disposable plate ware with disposable flat ware. Any utensils are washed with a 4-step process: Washing is hot soapy water, rinse with clean water, chemical sanitizer, and air dried.

8. **Wiping Cloths:** Only disposable wiping cloths are used in the concession stand. All surfaces are sanitized with Quat sanitizer regularly.



9. **Insect Control and Waste:** All foods are stored properly with sealed lids or closed bags. Garbage is taken to dumpsters at opposite side of complex daily. All pesticides are stored in a separate locked cabinet. All other chemicals used for cleaning have designated storage.

10. **Food Storage and Cleanliness:** All work surfaces, equipment, and floors are cleaned and sanitized after every use. All food is stored in appropriate freezers/refrigerators. No food is left exposed and stored at a minimum of 6 inches from the floor.

11. **Food Handling:** Concession stand volunteers will use disposable nonlatex gloves to handle raw product, and dispose of and change gloves after contact. No Concession stand volunteer should handle any Ready to Eat product with bare hands, using appropriately supplied utensils instead.

12. **Age Requirement:** Concession stand volunteers must be 16 years or older. Only authorized volunteers should be inside the concession stand.





Enforcement of Little League Rules

PTE Board members will review Little League rules for all divisions during a mandatory meeting for all Manager/coaches on April 9, 2024. Current rulebooks will be available at the concession stand, and managers/coaches are encouraged to download the LL Rulebooks app on their smartphones.



APPENDIX

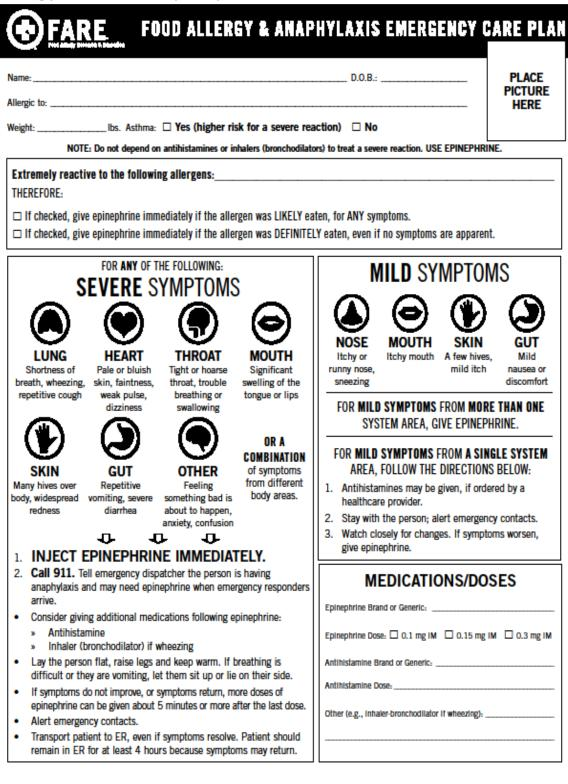
Medical Release Form

	e League · Baseball a DICALRE	Or Tournament	
\uparrow -	ogether with team roster or Internati		
Player:	Date of Birth:	Gender	(M/F):
Parent (s)/Guardian Name:			
Parent (s)/Guardian Name:	Re	elationship:	
Player's Address:	City:	State/C	ountry:Zip:
Home Phone:	_ Work Phone:	Mobile Phor	ie:
PARENT OR LEGAL GUARDIAN AUT	HORIZATION:	Email:	
In case of emergency, if family physicia Emergency Personnel. (i.e. EMT, First F		orize my child to be	treated by Certified
Family Physician:	P	hone:	
Address:	City:	State/0	Country:
Hospital Preference:			
Parent Insurance Co:	Policy No.:	Group II	D#:
League Insurance Co:	Policy No.:	League/	/Group ID#:
If parent(s)/legal guardian cannot be	reached in case of emergency, conta	ict:	
Name	Phone	Rela	tionship to Player
Name	Phone	Rela	tionship to Player
Please list any allergies/medical problem	ns, including those requiring maintenance	medication. (i.e. Di	abetic, Asthma, Seizure Disorder)
Medical Diagnosis	Medication	Dosage	Frequency of Dosage
		+	
		++	
	1		
Date of last Tetanus Toxoid Booster:			
The purpose of the above listed information is to	ensure that medical personnel have details of an	ny medical problem whi	ch may interfere with or alter treatment.
Mr./Mrs./Ms Authorized Parent/0	Suardian Signature		Date:
FOR LEAGUE USE ONLY:			
League Name:	Le	ague ID:	
Division:	_Team:		Date:

WARNING: PROTECTIVE EQUIPMENT CANNOT PREVENT ALL INJURIES A PLAYER MIGHT RECEIVE WHILE PARTICIPATING IN BASEBALL/SOFTBALL. Little League does not limit participation in its activities on the basis of disability, race, color, creed, national origin, gender, sexual preference or religious preference.



Allergy Form and Epinephrine Information



PATIENT OR PARENT/GUARDIAN AUTHORIZATION SIGNATURE

PHYSICIAN/HCP AUTHORIZATION SIGNATURE

DATE

DATE

FORM PROVIDED COURTESY OF FOOD ALLERGY RESEARCH & EDUCATION (FARE) (FOODALLERGY.ORG) 5/2020

LITTLE VEAGUE

• FARE	FOOD ALLERG	Y & ANAPHYLAXIS EME	RGENCY CARE PLA	
1. Remove Auvi-Q from the 2. Place black end of Auvi-Q	INEPHRINE INJECTION, USP outer case. Pull off red safety gu against the middle of the outer r a click and hiss sound, and ho cy medical help right away.	ard. thigh.	3	
GENERIC OF EPIPEN®), U 1. Remove the EpiPen® or 2. Grasp the auto-injector in remove the blue safety re-	ISP AUTO-INJECTOR, MYLA EpiPen Jrtb Auto-Injector from th your fish with the orange tip (ne lase by pulling straight up. Injector firmly into the middle o	AUTO-INJECTOR AND EPINEPHRINE I N AUTO-INJECTOR, MYLAN he clear carrier tube. sedie end) pointing downward. With your other of the outer thigh until it 'clicks'. Hold firmly in	r hand,	
4. Remove and massage the HOW TO USE IMPAX EPIN	Injection area for 10 seconds. (Call 911 and get emergency medical help right		
 Pull off both blue end ca Put the red tip against the hold firmly against the th 	e middle of the outer thigh at a gh for approximately 10 second	rasp the auto-injector in your fist with the red 90-degree angle, perpendicular to the thigh. I		
		E INJECTION, USP) AUTO-INJECTOR,		
 Caracterized and the second sec				
HOW TO LISE SYMIEPITM (EDINEDUDINE INJECTION I	ISD)		
 HOW TO USE SYMJEPI™ (EPINEPHRINE INJECTION, USP) 1. When ready to inject, pull off cap to expose needle. Do not put finger on top of the device. 2. Hold SYMJEPI by finger grips only and slowly insert the needle into the thigh. SYMJEPI can be injected through clothing if necessary. 3. After needle is in thigh, push the plunger all the way down until it clicks and hold for 2 seconds. 4. Remove the syringe and massage the injection area for 10 seconds. Call 911 and get emergency medical help right away. 5. Once the injection has been administered, using one hand with fingers behind the needle slide safety guard over needle. 				
ADMINISTRATION AND SA	FETY INFORMATION FOR AL	L AUTO-INJECTORS:		
	gers or hand over the tip of the mediately to the nearest emerge	auto-injector or inject into any body part othe ancy room.	r than mid-outer thigh. In case of	
 If administering to a young child, hold their leg firmly in place before and during injection to prevent injuries. Epinephrine can be injected through clothing if needed. Call 911 Immediately after injection. 				
OTHER DIRECTIONS/INFORMATION (may self-carry epinephrine, may self-administer epinephrine, etc.):				
		he first signs of a reaction can be mild, but sy		
EMERGENCY CONTAC	15 - CALL 911	OTHER EMERGENCY CONTACT NAME/RELATIONSHIP:	NOK:	
DOCTOR:	PIONE	NAME/RELATIONSHIP:	PIONE:	
FARE NUCLIARDIAN:	PION:	NAME/RELATIONSHIP:	INCNE:	



CPR/AED Information





AIG Claim Form and Instructions

LITTLE LEAGUE, BASEBALL AND SOFTBALL ACCIDENT NOTIFICATION FORM INSTRUCTIONS

Send Completed Form To: Little League, International 539 US Route 15 Hwy, PO Box 3485 Williamsport PA 17701-0485 Acoldent Claim Contact Numbers: Phone: 570-327-1674

Accident & Health (U.S.)

 This form must be completed by parents (if claimant is under 19 years of age) and a league official and forwarded to Little League Headquarters within 20 days after the accident. A photocopy of this form should be made and kept by the claimant/parent. Initial medical/ dental treatment must be rendered within 30 days of the Little League accident.

Itemized bills including description of service, date of service, procedure and diagnosis codes for medical services/supplies and/or other documentation related to claim for benefits are to be provided within 90 days after the accident date. In no event shall such proof be furnished later than 12 months from the date the medical expense was incurred.

When other insurance is present, parents or claimant must forward copies of the Explanation of Benefits or Notice/Letter of Denial for each charge directly to Little League Headquarters, even if the charges do not exceed the deductible of the primary insurance program.

- Policy provides benefits for eligible medical expenses incurred within 52 weeks of the accident, subject to Excess Coverage and Exclusion provisions of the plan.
- Limited deferred medical/dental benefits may be available for necessary treatment incurred after 52 weeks. Refer to insurance brochure
 provided to the league president, or contact Little League Headquarters within the year of injury.
- 6. Accident Claim Form must be fully completed including Social Security Number (SSN) for processing.

League Name							League I.D).	
Name of Injured Person/Claimant		SSN	PART 1	Date of Birt		1000	Age	Sex	
Name of injured Person/Claimant		CON		Date of Birt	n (MWDD	(11)	î e i		
Name of Parent/Guardian. If Clair						- Codel		Female	
Name of Parent Guardian, if Gain	nantis a Minor			Home Phor	e (inc. An	ea Cooe)	BUS. Phon	e (Inc. Area C	ode)
				0.1			()		
Address of Claimant			Ad	dress of Parent	Guardian,	If differen	nt i		
The Little League Master Accident									
per injury. "Other insurance progra employer for employees and famile									an
								_	
Does the insured Person/Parent/G	suardian have an	ny insuran	ce through:	Employer Plan Individual Plan	_		School P Dental P		
Date of Accident	Tool of the states						Dental P	nan 🖵 tes	NO
Date of Accident	Time of Acciden	t 1	ype of injury						
	DAM	□PM							
Describe exactly how accident ha	opened, includin	o plavino	position at th	e time of accide	nt				
Check all applicable responses in	anob column:								
	ALLENGER (4		PLAYER			OUTS		SPECIAL EV	ENT
		-18) -	MANAGER.	COACH		CTICE	-	(NOT GAME	
	4		VOLUNTEER				GAME C	SPECIAL G	
TAD (2ND SEASON) LIT	TLE LEAGUE		PLAYER AG	ENT		VEL TO		(Submit a co	
	ERMEDIATE (50/70) (1	1-13)	OFFICIAL SO	COREKEEPER	TRA	VEL FRO	M	your approve Little League	
= JU	NIOR (12-14)		SAFETY OF	FICER	TOU	RNAMEN	π	Incorporated	
- 3E	NIOR (13-18)		VOLUNTEER	R WORKER	OTH	ER (Desc	ribe)		
I hereby certify that I have read th	e answers to all	parts of th	is form and t	o the best of my	/ knowledg	e and be	lef the info	mation conta	ined is
complete and correct as herein git									
I understand that it is a crime for a	any person to int	entionally :	attempt to de	fraud or knowin	oly facilita	te a fraud	i against ar	insurer by	
submitting an application or filing a									
I hereby authorize any physician,	hospital or other	medically	related facilit	ty, insurance co	mpany or	other org	anization, li	nstitution or p	erson
that has any records or knowledge									
Little League and/or National Unio		Company	y of Pittsburg	h, Pa. Aphotos	tatic copy	of this au	thorization	shall be cons	dered
as effective and valid as the origin	nal.								
Date Claima	nt/Parent/Guard	an Signat	ure (in a two	parent househo	id, both pa	arents mu	ist sign this	form.)	

Date	Claimant/Parent/Guardian Signature
	1



For Residents of California:

Any person who knowingly presents a faise or fraudulent claim for the payment of a loss is guilty of a crime and may be subject to fines and confinement in state prison.

For Residents of New York:

Any person who knowingly and with the intent to defraud any insurance company or other person files an application for insurance or statement of claim containing any materially faise information, or conceals for the purpose of misleading, information concerning any fact material thereto, commits a fraudulent insurance act, which is a crime, and shall also be subject to a civil penalty not to exceed five thousand dollars and the stated value of the claim for each such violation.

For Residents of Pennsylvania: Any person who knowingly and with intent to defraud any insurance company or other person files an application for insurance or statement of claim containing any materially false information or conceals for the purpose of misleading, information concerning any fact material thereto commits a fraudulent insurance act, which is a crime and subjects such person to criminal and civil penalties.

For Residents of All Other States:

Any person who knowingly presents a false or fraudulent claim for payment of a loss or benefit or knowingly presents false information in an application for insurance is guilty of a crime and may be subject to fines and confinement in prison.

	PART 2 - LEAGUE STATEMENT (Other than Parent or Claimant)				
Name of League	Name of Injured Person/Claimant	League I.D. Number			
Name of League Official		Position in League			
Address of League Official		Telephone Numbers (Inc. Area Codes) Residence: () Business: () Fax: ()			
When you a with the life and the	and the second sec	-			

Were you a witness to the accident?

Yes
No
Provide names and addresses of any known witnesses to the reported accident.

League Official Signature

SITION WHEN INJURED	INJURY	PART OF BODY	CAUSE OF INJURY
01 1ST	D1 ABRASION	01 ABDOMEN	
02 2ND	O2 BITES	02 ANKLE	02 BATTING
03 3RD	I I CONCUSSION		O3 CATCHING
04 BATTER	D4 CONTUSION	D4 BACK	D4 COLLIDING
05 BENCH	OS DENTAL	OS CHEST	05 COLLIDING WITH FENC
06 BULLPEN	D5 DISLOCATION	06 EAR	D6 FALLING
07 CATCHER	DISMEMBERMENT		O7 HIT BY BAT
08 COACH 09 COACHING BOX	08 EPIPHYSES 09 FATALITY	08 EYE 09 FACE	08 HORSEPLAY 09 PITCHED BALL
10 DUGOUT	09 FATALITY 10 FRACTURE		10 RUNNING
11 MANAGER	I 11 HEMATOMA		11 SHARP OBJECT
12 ON DECK	12 HEMORRHAGE		
13 OUTFIELD	13 LACERATION		I 13 TAGGING
14 PITCHER	14 PUNCTURE	14 HP	14 THROWING
15 RUNNER	15 RUPTURE	15 KNEE	15 THROWN BALL
16 SCOREKEEPER	16 SPRAIN	16 LEG	16 OTHER
17 SHORTSTOP	17 SUNSTROKE	17 LIPS	IT UNKNOWN
18 TO/FROM GAME		18 MOUTH	
19 UMPIRE	19 UNKNOWN	19 NECK	
20 OTHER	20 PARALYSIS/	20 NOSE	
21 UNKNOWN	PARAPLEGIC	21 SHOULDER	
22 WARMING UP		22 SIDE	
		23 TEETH	
		24 TESTICLE	
		25 WRIST	
		26 UNKNOWN	
		27 FINGER	
	imets with attached face guards?	TYPE THO	
		hat levels are they used?	
eby certify that the above na		mat levels are they used?	

best of my knowledge.

Date



Little League Baseball & Softball CLAIM FORM INSTRUCTIONS



WARNING — It is important that parents/guardians and players note that: Protective equipment cannot prevent all injuries a player might receive while participating in baseball/softball.

To expedite league personnel's reporting of injuries, we have prepared guidelines to use as a checklist in completing reports. It will save time - and speed your payment of claims.

The National Union Fire Insurance Company of Pittsburgh, Pa. (NUFIC) Accident Master Policy acquired through Little League[®] contains an "Excess Coverage Provision" whereby all personal and/or group insurance shall be used first.

The Accident Claim Form must be fully completed, including a Social Security Number, for processing. To help explain insurance coverage to parents/guardians refer to *What Parents Should Know* on the internet that should be reproduced on your league's letterhead and distributed to parents/guardians of all participants at registration time.

If injuries occur, initially it is necessary to determine whether claimant's parents/guardians or the claimant has other insurance such as group, employer, Blue Cross and Blue Shield, etc., which pays benefits. (This information should be obtained at the time of registration prior to tryouts.) If such coverage is provided, the claim must be filed first with the primary company under which the parent/guardian or claimant is insured.

When filing a claim, all medical costs should be fully itemized and forwarded to Little League International. If no other insurance is in effect, a letter from the parent/guardian or claimant's employer explaining the lack of group or employer insurance should accompany the claim form.

The NUFIC Accident Policy is acquired by leagues, not parents, and provides comprehensive coverage at an affordable cost. Accident coverage is underwritten by National Union Fire Insurance Company of Pittsburgh, a Pennsylvania Insurance company, with its principal place of business at 175 Water Street, 18th Floor, New York, NY 10038. It is currently authorized to transact business in all states and the District of Columbia. NAIC Number 19445. This is a brief description of the coverage available under the policy. The policy will contain limitations, exclusions, and termination provisions. Full details of the coverage are contained in the Policy. If there are any conflicts between this document and the Policy, the Policy shall govern.

The current insurance rates would not be possible without your help in stressing safety programs at the local level. The ASAP manual, League Safety Officer Program Kit, is recommanded for use by your Safety Officer.



TREATMENT OF DENTAL INJURIES

Deferred Dental Treatment for claims or injuries occurring in 2002 and beyond: If the insured incurs injury to sound, natural teeth and necessary treatment requires that dental treatment for that injury must be postponed to a date more than 52 weeks after the date of the injury due to, but not limited to, the physiological changes occurring to an insured who is a growing child, we will pay the lesser of the maximum benefit of \$1,500.00 or the reasonable expense incurred for the deferred dental treatment. Reasonable expenses incurred for deferred dental treatment are only covered if they are incurred on or before the insured's 23rd birthday. Reasonable Expenses incurred for deferred root canal therapy are only covered if they are incurred within 104 weeks after the date the Injury is sustained.

CHECKLIST FOR PREPARING CLAIM FORM

- 1. Print or type all information.
- 2. Complete all portions of the claim form before mailing to our office.
- 3. Be sure to include league name and league ID number.

PART I - CLAIMANT, OR PARENT(S)/GUARDIAN(S), IF CLAIMANT IS A MINOR

- 1. The adult claimant or parent(s)/guardians(s) must sign this section, if the claimant is a minor.
- Give the name and address of the injured person, along with the name and address of the parent(s)/guardian(s), if claimant is a minor.
- 3. Fill out all sections, including check marks in the appropriate boxes for all categories. Do not leave any section blank. This will cause a delay in processing your claim and a copy of the claim form will be returned to you for completion.
- It is mandatory to forward information on other insurance. Without that information there will be a delay in
 processing your claim. If no insurance, written verification from each parent/spouse employer must be
 submitted.
- Be certain all necessary papers are attached to the claim form. (See instruction 3.) Only itemized bills are acceptable.
- 6. On dental claims, it is necessary to submit charges to the major medical and dental insurance company of the claimant, or parent(s)/guardian(s) if claimant is a minor. "Accident-related treatment to whole, sound, natural teeth as a direct and independent result of an accident" must be stated on the form and bills. Please forward a copy of the insurance company's response to Little League International. Include the claimant's name, league ID, and year of the injury on the form.

PART II - LEAGUE STATEMENT

- 1. This section must be filled out, signed and dated by the league official.
- Fill out all sections, including check marks in the appropriate boxes for all categories. Do not leave any section blank. This will cause a delay in processing your claim and a copy of the claim form will be returned to you for completion.

IMPORTANT: Notification of a claim should be filed with Little League International within 20 days of the incident for the current season.